

# **LOCTITE® 241**

January 2025

#### PRODUCT DESCRIPTION

 $\mathsf{LOCTITE}^{\circledR}$  241 provides the following product characteristics:

Technology	Acrylic		
Chemical Type	Methacrylate ester		
Appearance (uncured)	Blue opaque liquid		
Fluorescence	Positive under UV light		
Components	One component- requires no mixing		
Cure	Anaerobic		
Secondary Cure	Activator		
Application	Threadlocking		
Strength	Medium		

LOCTITE<sup>®</sup> 241 is designed for the locking and sealing of threaded fasteners which require normal disassembly with standard hand tools. The product cures when confined in the absence of air between close fitting metal surfaces and prevents loosening and leakage from shock and vibration. LOCTITE<sup>®</sup> 241 is particularly suitable for less active substrates such as stainless steel and coated surfaces such as zinc-flake or zinc plated, where disassembly with hand tools is required for servicing.

### Mil-S-46163A

LOCTITE<sup>®</sup> 241 is tested to the lot requirements of Military Specification Mil-S-46163A. **Note:** This is a regional approval. Please contact your local Technical Service Center for more information and clarification.

## **ASTM D5363**

Each lot of adhesive produced in North America is tested to the general requirements defined in paragraphs 5.1.1 and 5.1.2 and to the Detail Requirements defined in section 5.2.

## Typical properties of uncured material

Specific gravity @ 25°C 1.06
Flash point - see SDS >93

Viscosity @ 25°C, mPa·s (cP):

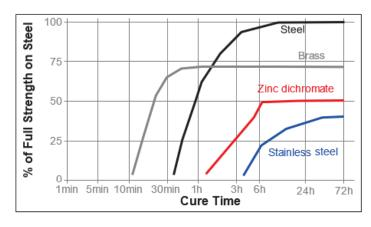
Cannon fenske:

Cannon fenske #300 110 to 150

### Typical curing performance

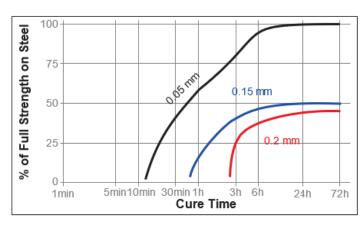
#### Cure Speed vs. Substrate

The rate of cure will depend on the substrate used. The graph below shows the breakaway strength developed with time on M10 black oxide nuts and bolts compared to different materials and tested according to MIL-S-46163.



#### Cure Speed vs. Bond Gap

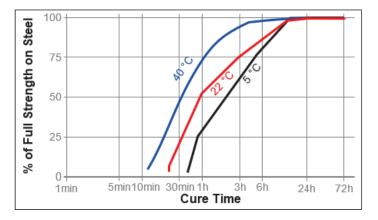
The rate of cure will depend on the bondline gap. Gaps in threaded fasteners depends on thread type, quality and size. The following graph shows shear strength developed with time on steel pins and collars at different controlled gaps and tested according to MIL-R-46082.





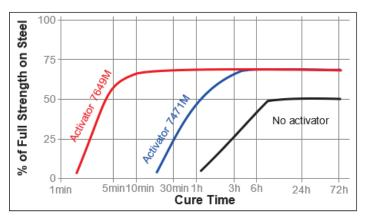
### **Cure Speed vs. Temperature**

The rate of cure will depend on the temperature. The graph below shows the breakaway strength developed with time at different temperatures on M10 black oxide nuts and bolts and tested according to MIL-S-46163.



### Cure Speed vs. Activator

Where cure speed is unacceptably long, or large gaps are present, applying activator to the surface will improve cure speed. The graph below shows the breakaway strength developed with time on M10 zinc dichromate steel nuts and bolts using Activator 7471M and 7649M and tested according to MIL-S-46163.



## Typical properties of cured material

## Physical properties:

Coefficient of Thermal Expansion, ISO 11359-2, K<sup>-1</sup>: 100x10<sup>-6</sup> Coefficient of Thermal Conductivity, ISO 8302, 0.1 W/(m·K) Specific heat, kJ.kg<sup>-1</sup> K<sup>-1</sup> 0.3

## Typical performance of cured material

After 24 hours @ 22 °C

### Adhesive properties:

Breakaway torque, MIL-S-46163, N·m: M10 steel nuts and bolts	11.5	
Prevail torque: MIL-S-46163, N·m: M10 steel nuts and bolts N·m:	10	
3/8 x 16 steel GR 2 nuts & GR 5 bolts	5.6 to 16.9	
3/8 x 16 cadmium nuts & bolts	2.3 to 22.6	
3/8 x 16 zinc nuts & bolts	2.3 to 22.6	
Break torque, N·m:		
3/8 x 16 steel GR 2 nuts & GR 5 bolts	11.3 to 22.6	
3/8 x 16 cadmium nuts & bolts	3.4 to 22.6	
3/8 x 16 zinc nuts & bolts	3.4 to 22.6	
Static shear strength, MIL-R-46082, Mpa: Steel pins and collars	10	

After 90 minutes @ 22°C

## Adhesive properties:

Break torque, N·m:

3/8 x 16 steel GR 2 nuts & GR 5 bolts	5.6 to 22.6
Prevail torque, N·m:	
3/8 x 16 steel GR 2 nuts & GR 5 bolts	2.8 to 16.9

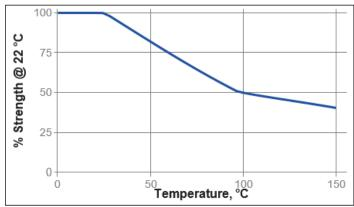
## Typical environmental resistance

Cured for 1 week @ 22 °C

Breakloose torque, DIN 54454, N·m: M10 zinc phosphate nuts and bolts

## **Hot Strength**

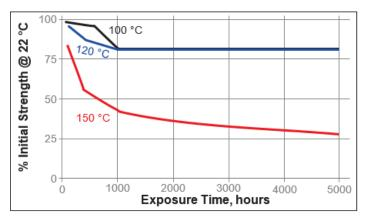
Tested at temperature





#### **Heat Aging**

Aged at temperature indicated and tested @ 22 °C.



#### Chemical/Solvent Resistance

Aged under conditions indicated and tested @ 22°C.

		% of initial strength		
Environment	°C	100 h	500 h	1000 h
Motor oil (MIL-L- 46152)	125	95	90	90
Unleaded gasoline	22	95	90	90
Ethanol	22	100	100	95
Brake fluid	22	95	95	95
1,1,1 Trichloroethane	22	100	100	100
Water/glycol 50/50	87	85	85	85

### **GENERAL INFORMATION**

This product is not recommended for use in pure oxygen and/or oxygen rich systems and should not be selected as a sealant for chlorine or other strong oxidizing materials.

# For safe handling information on this product, consult the Safety Data Sheet (SDS).

Where aqueous washing systems are used to clean the surfaces before bonding, it is important to check for compatibility of the washing solution with the adhesive. In some cases these aqueous washes can affect the cure and performance of the adhesive.

This product is not normally recommended for use on plastics (particularly thermoplastic materials where stress cracking of the plastic could result). Users are recommended to confirm compatibility of the product with such substrates.

#### **Directions for Use:**

#### For Assembly

- For best results, clean all surfaces (external and internal) with a LOCTITE® cleaning solvent and allow to dry.
- If the material is an inactive metal or the cure speed is too slow, spray all threads with Activator (e.g., LOCTITE SF 7649 or LOCTITE SF 7471) and allow to dry.
- To prevent the product from clogging in the nozzle, do not allow the tip to touch metal surfaces during application.
- 4. For Thru Holes, apply several drops of the product onto the bolt at the nut engagement area.
- 5. **For Blind Holes**, apply several drops of the product to the lower third of the internal threads in the blind hole, or the bottom of the blind hole.
- 6. For Sealing Applications, apply a 360° bead of product to the leading threads of the male fitting, leaving the first thread free.
- 7. Force the material into the threads to thoroughly fill the voids.
- 8. For bigger threads and voids, adjust product amount accordingly and apply a 360° bead of product on the female threads also.
- 9. Assemble and tighten as required.

#### For Disassembly

- 1. Remove with standard hand tools.
- 2. In rare instances where hand tools do not work because of excessive engagement length, apply localized heat, approximately 250°C to nut or bolt. Disassemble while hot.

#### Clean-up:

 Cured product can be removed with a combination of soaking in a LOCTITE<sup>®</sup> solvent and mechanical abrasion such as a wire brush.

#### Storage

Store product in the unopened container in a dry location. Storage information may be indicated on the product container labeling.

# Optimal Storage: 8°C to 21°C. Storage below 8°C or greater than 28°C can adversely affect product properties.

Material removed from containers may be contaminated during use. Do not return product to the original container. Henkel Corporation cannot assume responsibility for product which has been contaminated or stored under conditions other than those previously indicated. If additional information is required, please contact your local Henkel representative.

## **Product Specification**

The technical data contained herein are intended as reference only and are not considered specifications for the product. Product specifications are located on the Certificate of Analysis or please contact Henkel representative.



#### **Approval and Certificate**

Please contact a Henkel representative for related approval or certificate of this product.

## **Data Ranges**

The data contained herein may be reported as a typical value. Values are based on actual test data and are verified on a periodic basis.

Temperature/Humidity Ranges:  $23^{\circ}$ C / 50% RH =  $23\pm2^{\circ}$ C /  $50\pm5\%$  RH

#### Conversions

(°C x 1.8) + 32 = °F kV/mm x 25.4 = V/mil mm / 25.4 = inches  $\mu$ m / 25.4 = mil N x 0.225 = lb N/mm x 5.71 = lb/in N/mm² x 145 = psi MPa x 145 = psi N·m x 8.851 = lb·in N·m x 0.738 = lb·ft N·mm x 0.142 = oz·in mPa·s = cP

#### Disclaimer

The information provided in this Technical data sheet (TDS) including the recommendations for use and application of the product are based on our knowledge and experience of the product as at the date of this TDS. The product can have a variety of different applications as well as differing application and working conditions in your environment that are beyond our control. Henkel is, therefore, not liable for the suitability of our product for the production processes and conditions in respect of which you use them, as well as the intended applications and results. We strongly recommend that you carry out your own prior trials to confirm such suitability of our product. Any liability in respect of the information in Technical data sheet or any other written or oral recommendation(s) regarding the concerned product is excluded, except if otherwise explicitly agreed and except in relation to death or personal injury caused by our negligence and any liability under any applicable mandatory product liability law.

In case products are delivered by Henkel Belgium NV, Henkel Electronic Materials NV, Henkel Nederland BV, Henkel Technologies France SAS and Henkel France SA please additionally note the following:

In case Henkel would be nevertheless held liable, on whatever legal ground, Henkel's liability will in no event exceed the amount of the concerned delivery.

# In case products are delivered by Henkel Colombiana, S.A.S. the following disclaimer is applicable:

The information provided in this Technical Data Sheet (TDS) including the recommendations for use and application of the product are based on our knowledge and experience of the product as at the date of this TDS. Henkel is, therefore, not liable for the suitability of our product for the production processes and conditions in respect of which you use them, as well as the intended applications and results. We strongly recommend that you carry out your own prior trials to confirm such suitability of our product. Any liability in respect of the information in the Technical Data Sheet or any other written or oral recommendation(s) regarding the concerned product is excluded, except if otherwise explicitly agreed and except in relation to death or personal injury caused by our negligence and any liability under any applicable mandatory product liability law.

## In case products are delivered by Henkel Corporation, or Henkel Canada Corporation, the following disclaimer is applicable:

The data contained herein are furnished for information only and are believed to be reliable. We cannot assume responsibility for the results obtained by others over whose methods we have no control. It is the user's responsibility to determine suitability for the user's purpose of any production methods mentioned herein and to adopt such precautions as may be advisable for the protection of property and of persons against any hazards that may be involved in the handling and use thereof. In light of the foregoing, Henkel Corporation specifically disclaims all warranties expressed or implied, including warranties of merchantability or fitness for a particular purpose, arising from sale or use of Henkel Corporation's products. Henkel Corporation specifically disclaims any liability for consequential or incidental damages of any kind, including lost profits. The discussion herein of various processes or compositions is not to be interpreted as representation that they are free from domination of patents owned by others or as a license under any Henkel Corporation patents that may cover such processes or compositions. We recommend that each prospective user test his proposed application before repetitive use, using this data as a guide. This product may be covered by one or more United States or foreign patents or patent applications.

## Trademark usage

Except as otherwise noted, all trademarks in this document are trademarks of Henkel Corporation in the U.S. and elsewhere. ® denotes a trademark registered in the U.S. Patent and Trademark Office.

Reference 0.7